TGS 3870-F00 - for the detection of both Methane and Carbon Monoxide

Features:

- Miniature size and low power consumption
- High sensitivity and selectivity to both methane and carbon monoxide (CO)
- Low sensitivity to alcohol vapor
- Long life and low cost

TGS 3870-F00 is a micro-bead type semiconductor gas sensor for the detection of both methane and carbon monoxide. Using a micro-bead gas sensing structure, both methane and carbon monoxide can be detected with a single sensor element by periodic application of two different heater voltages (high and low). Miniaturization of the gas sensing bead results in a heater power consumption of only 38mW (average).

TGS 3870-F00 has low sensitivity to alcohol vapors (a typical interference gas in the residential environment) and has high durability, making the sensor ideal for consumer market gas alarms.

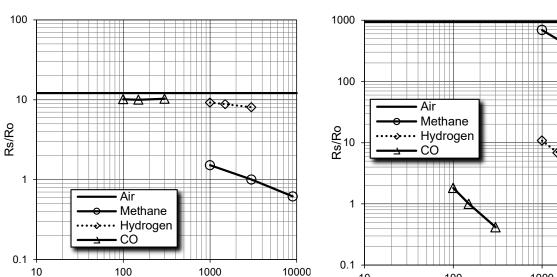
The figure below represents typical sensitivity characteristics, all data having been gathered at standard test conditions (see reverse side of this sheet). The Y-axis indicates sensor resistance ratio (Rs/Ro) which is defined as follows:

Rs = Sensor resistance in displayed gases at various concentrations

Ro = Sensor resistance in 3000ppm of methane

Gas concentration (ppm)

Sensitivity Characteristics (methane):



* Combination methane and carbon monoxide detectors

The figure below represents typical sensitivity characteristics, all data having been gathered at standard test conditions (see reverse side of this sheet). The Y-axis indicates sensor resistance ratio (Rs/Ro) which is defined as follows:

> Rs = Sensor resistance in displayed gases at various concentrations Ro = Sensor resistance in 150ppm of CO

Sensitivity Characteristics (CO):

0 10 100 1000 10000 Gas concentration (ppm)

IMPORTANT NOTE: OPERATING CONDITIONS IN WHICH FIGARO SENSORS ARE LISED WILL VARY WITH EACH CLISTOMER'S SPECIFIC APPLICATIONS. FIGARO STRONGLY RECOMMENDS CONSULTING OUR TECHNICAL STAFF BEFORE DEPLOYING FIGARO SENSORS IN YOUR APPLICATION AND, IN PARTICULAR, WHEN CUSTOMER'S TARGET GASES ARE NOT LISTED HEREIN. FIGARO CANNOT ASSUME ANY RESPONSIBILITY FOR ANY USE OF ITS SENSORS IN A PRODUCT OR APPLICATION FOR WHICH SENSOR HAS NOT BEEN SPECIFICALLY TESTED BY FIGARO.

Applications:





FIGARO

PRODUCT INFORMATION

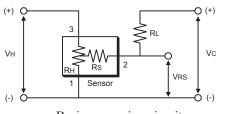
Basic Measuring Circuit:

The sensor requires two voltage inputs: heater voltage (VH) and circuit voltage (Vc). The sensor has three pins: Pin #3--heater (+), Pin #2--sensor electrode (+), and Pin #1--common (-). To maintain the sensing element at specific temperatures which are optimal for sensing two different gases, heater voltages of 0.9V and 0.2V are alternately applied between pins #1 and #3 during a 20 second heating cycle.

Circuit voltage (Vc) is applied between both ends of the sensor (Rs) and a load resistor (RL), which are connected in series, to allow measurement of voltage (VRs).

Circuit voltage (Vc) should be applied only at the moment when the signal is taken from the sensor.

Please refer to the document "Technical Information for TGS3870-F00" for details regarding the timing and application of Vc and VH.



Basic measuring circuit

Caution: Do <u>not</u> apply a constant circuit voltage (5.0V) or the sensor would not exhibit its specified characteristics.

Specifications:

Mo	del number	TGS3870-F00		
Sensing principle			MOS type	
			Plastic base and metal can	
Standard package				
Target gases			Methane and Carbon Monoxide	
Typical detection range			Methane 1~25% LEL Carbon monoxide 50~1,000ppm	
Standard circuit conditions	Heater voltage	Vн	Vнн = 0.9V±3% for 5 sec. Vн∟ = 0.2V±3% for 15sec.	
	Circuit voltage	Vc	5.0±0.2V DC pulse (refer to Technical Information for TGS3870-F00)	
	Load resistance	RL	variable (>0.75kΩ)	
Electrical characteristics under standard test conditions	Heater resistance	Rн	$3\Omega\pm0.3\Omega$ at room temp.	
	Heater power consumption	Рн	120mW	Vнн = 0.9V DC
			11mW	VHL = 0.2V DC
			38mW	average
	Sensor resistance	Rs	$0.3k\Omega$ ~5.0k Ω in 3000ppm methane	
			2kΩ~40kΩ in 200ppm CO	
	Sensitivity (change ratio of Rs)	β	0.44~0.7	Rs (3000ppm CH4) Rs (1000ppm CH4)
			0.3~0.8	Rs (300ppm CO) Rs (200ppm CO)
Standard test conditions	Test gas conditions		Target gas in air at 20±2°C, 65±5%RH	
	Circuit conditions		$V_{HH} = 0.9V\pm2\% \text{ for 5 sec.}$ $V_{HL} = 0.2V\pm2\% \text{ for 15 sec.}$ $V_{C} = 5.0\pm0.02V \text{ DC pulse}$ (refer to Technical Information for TGS3870-F00)	
	Preheating period before test		≥5 days	

The value of power dissipation (Ps) can be calculated by utilizing the following formula:

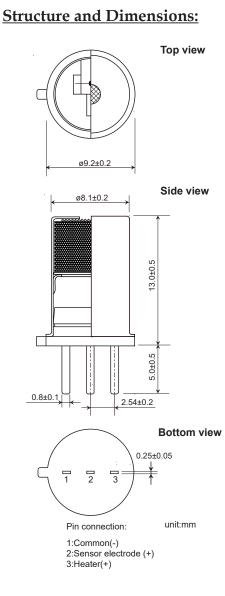
$$Ps = \frac{(V_{RS})^2}{Rs}$$

For information on warranty, please refer to Standard Terms and Conditions of Sale of Figaro USA Inc. All sensor characteristics shown in this brochure represent typical characteristics. Actual characteristics vary from sensor to sensor. The only characteristics warranted are those in the Specification table above. Sensor resistance (Rs) is calculated with a measured value of V_{RS} by using the following formula:

$$R_{S} = \frac{(V_{RS} - 0.5V_{H})}{(V_{C} - V_{RS})} \times R_{H}$$

Before purchasing this product, please read the Warranty Statements shown in our webpage by scanning this QR code.

https://figarosensor.com/pdf/Figaro_USA_Sales_T&C.pdf



FIGARO USA, INC. 5400 Newport Drive, Suite 19, Rolling Meadows, IL 60008

Rolling Meadows, IL 60008 Phone: (847)-832-1701 URL: www.figarosensor.com